







or

"Git yer own munster-bazher BoomBoom!"

Cannon covers

2x

1.



•






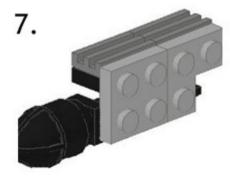
Lower Leg 4x


1.

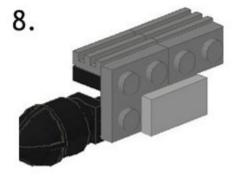


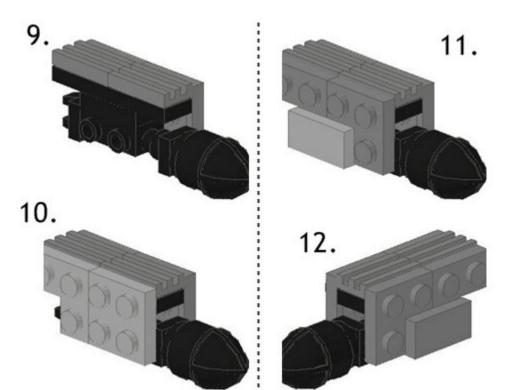












Front upper leg

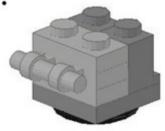
2x

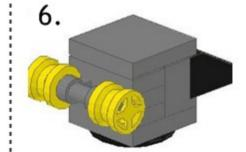
1.

2.











Rear upper legs

2x

1.



2.

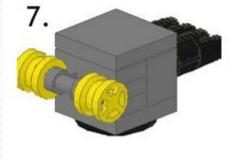












Cannon













7. 5. 8. 6.

9. 10.

Body

ıy

1.













8.

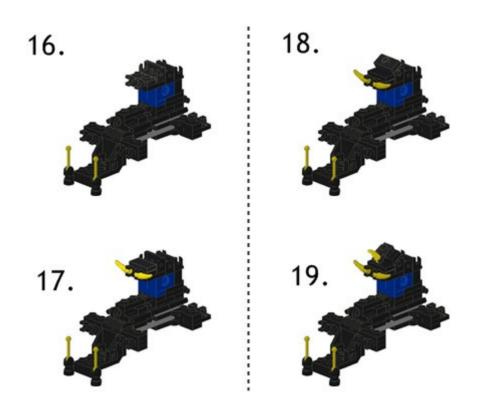


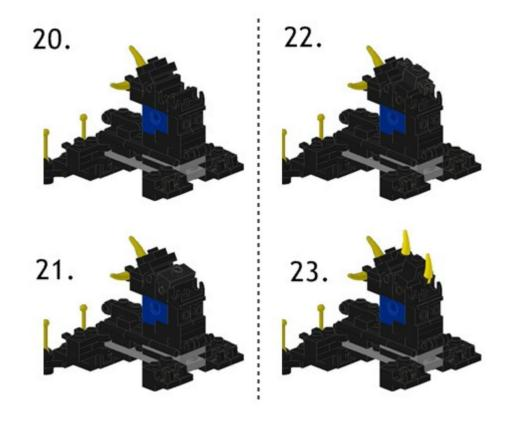
10.

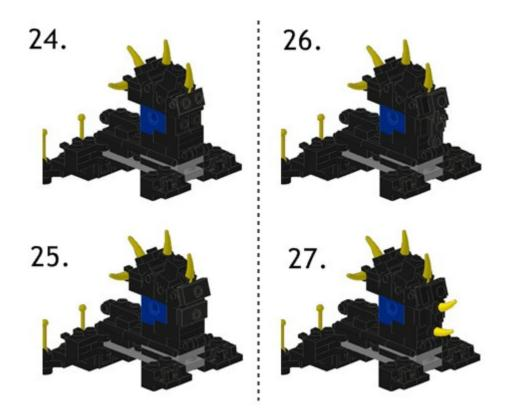


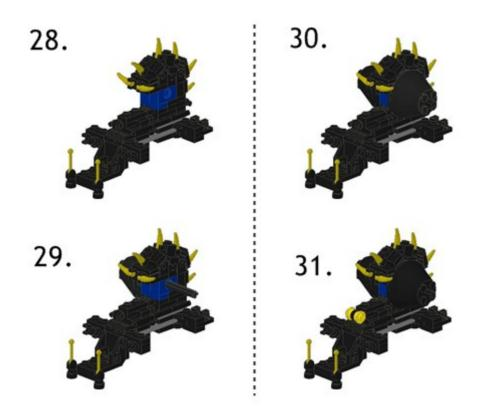


14. 12. 13.











Combine all parts and your very own BoomBoom is ready!

Leg design loaned from Soren Robert's Zaku instructions. Thanks for inspiration, Soren.

© Tuomas Kukkamaa email: TheQ@LAML.org